Participants in the Foreign Policy Process




President Barack Obama

Commander-in-Chief

- Chief Diplomat
 - Treaties
 - Executive Agreements
 - Recognition
 - Visits
 - Appoints Ambassadors and Special Diplomats



Political Bio of Barack Obama



Bio

 Illinois State Senator (1997 – 2004)

> US Senator (2005 – 2008)

State Secretary John Kerry



- President's main adviser on Foreign Policy
- First in Presidential Succession

Bio

- Senator (28 years)
- Chairman of Senate Foreign Relations Com.
 - Vietnam Veteran

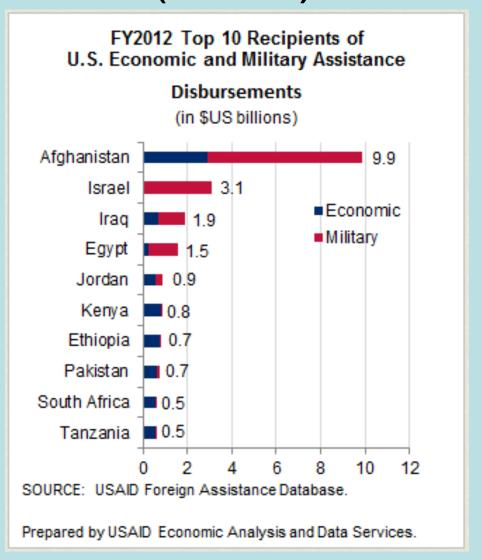
Confirmed: 2/1/13

US Foreign Aid (2012)

No	Country		Aid
10.	Tanzania	\$500	million
10.	South Africa	\$500	million
8.	Ethiopia	\$700	million
8.	Pakistan	\$700	million
6.	Kenya	\$800	million
5.	Jordan	\$900	million
4.	Egypt	\$1.5	billion
3.	Iraq	\$1.9	billion
2.	Israel	\$3.1	billion
1.	Afghanistan	\$9.9	billion

CBO 2013 2/1/13

Final Report: US Foreign Aid (2012)



Defense Secretary Chuck Hagel

- Carries out defense policy
 - Must be retired from active duty for 10 years

Bio

- US Senator (1997-2009)
- Awarded 2 Purple Hearts from the Vietnam War



Confirmed: 2/27/13

US Defense Spending (2012)

\$528.2 billion (Discretionary Funds)

\$158.8 billion (Afghanistan and Iraq)

\$687 Billion

Future US Defense Budgets

2014: \$526.6 billion (projected)

2015: \$495.6 billion (projected)

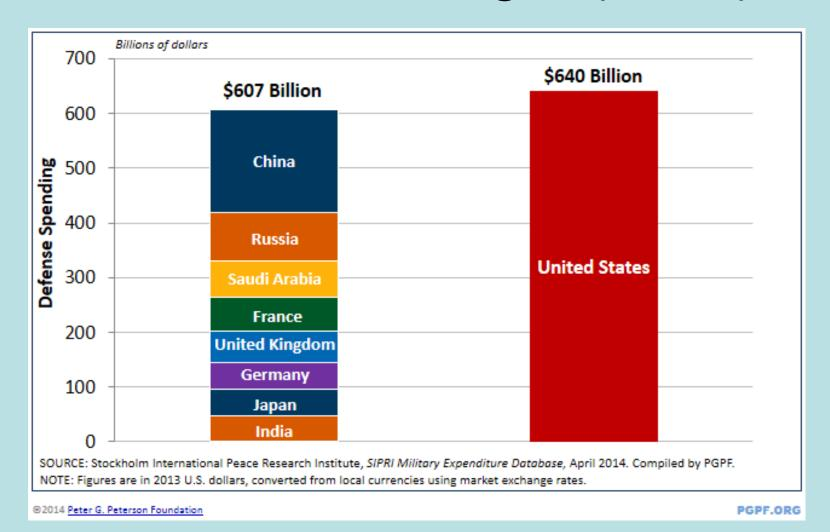
What will be added as discretionary spending?



National Debt

\$17. rillion

US Defense Budget (2013)



What Are We Buying?



U.S. Navy (2009) -281 ships



Larger than the next 13 navies combined

-11 of 13 navies are allies

US Aircraft Carriers = 11



- 22 Worldwide
- No other country has more than 1

F-22 Raptor (2010)




- Costs \$350 million a jet
- Air Force has 183 –wanted to double it

F-35 Lightning II



Costs \$380 million a jet


How are we paying for this?




8%
(Total
Borrowed \$)

Borrowing: Adding Debt

Top US Lenders (2014)





\$1.268 Trillion
China

\$1.219 Trillion
Japan

Updated 9/9/14

MAJOR FOREIGN HOLDERS OF TREASURY SECURITIES (in billions of dollars) HOLDINGS 1/ AT END OF PERIOD

Country	Jun 2014	May 2014	Apr 2014	Mar 2014	Feb 2014	Jan 2014	Dec 2013	Nov 2013	0ct 2013	Sep 2013	Aug 2013	Jul 2013	Jun 2013
,													
China, Mainland	1268.4	1270.9	1263.2	1272.1	1272.9	1275.6	1270.1	1316.7	1304.5	1293.8	1268.1	1279.3	1275.8
Japan	1219.5	1220.1	1209.7	1200.2	1210.8	1201.4	1182.5	1186.4	1174.4	1178.1	1149.1	1135.4	1083.3
Belgium	364.1	362.4	366.4	381.4	341.2	310.3	256.8	200.4	180.3	172.5	166.8	167.7	176.2
Carib Bkg Ctrs 4/	308.3	310.9	308.3	312.5	301.0	298.2	294.2	290.9	291.9	300.9	301.9	286.6	286.3
Oil Exporters 3/	262.1	257.9	255.4	247.4	243.8	246.5	238.3	236.2	236.8	245.7	246.5	257.7	256.9
Brazil	253.7	250.1	245.8	245.3	243.9	246.0	245.4	246.9	246.7	249.2	252.9	256.4	253.7
Taiwan	179.4	174.4	175.7	176.4	180.0	179.1	182.2	183.7	184.5	185.9	183.6	185.8	186.1
Switzerland	175.9	174.0	177.6	175.8	168.2	173.8	176.7	176.6	174.3	177.2	181.2	178.2	180.3
United Kingdom 2/	173.7	179.9	185.5	176.5	175.7	163.2	163.7	161.5	158.5	158.3	159.2	157.0	162.6
Hong Kong	158.2	155.8	155.1	155.7	160.4	160.3	158.8	141.7	137.3	126.5	126.5	120.0	124.2
Luxenbourg	146.2	142.0	141.5	145.3	136.9	135.6	134.6	130.4	133.3	141.1	143.8	146.8	150.5
Russia	113.9	111.4	116.4	100.4	126.2	131.8	138.6	139.9	149.9	140.5	136.0	131.6	138.0
Ireland	113.0	108.0	112.2	113.4	112.4	109.9	125.5	116.9	110.9	111.3	120.0	117.9	121.2
Singapore	98.1	97.5	93.1	91.3	87.4	85.9	86.2	87.2	86.3	80.3	79.4	81.5	85.4
Norway	86.7	85.3	85.6	88.2	89.7	88.2	87.3	82.3	78.4	72.2	71.7	74.6	75.7
India	72.9	70.1	68.7	70.2	67.0	68.1	68.5	63.9	59.9	56.8	57.0	58.9	61.2
Mexico	72.8	72.8	70.6	68.9	68.9	67.2	65.1	59.5	61.8	63.8	60.4	63.3	61.8
Germany	68.0	62.8	63.0	63.0	61.3	63.9	67.3	64.3	60.7	61.9	58.7	56.3	58.9
Canada	65.2	62.7	60.6	60.1	59.3	55.5	55.9	57.0	58.0	62.4	60.4	65.6	65.0
France	63.1	65.4	62.3	57.1	54.9	57.5	53.8	51.6	57.7	54.5	51.9	49.8	51.8
Korea	57.5	56.3	55.3	52.7	56.7	55.6	54.0	46.4	50.6	55.5	50.0	51.4	51.2
Turkey	52.8	53.2	50.5	50.9	49.6	48.9	52.2	53.4	51.5	54.3	58.4	55.0	59.1
Thailand	41.3	45.6	46.9	48.1	47.4	47.8	51.7	49.8	44.5	38.9	40.1	43.7	50.2
Netherlands	36.3	30.6	36.2	35.1	33.2	32.3	37.0	29.9	30.4	32.2	31.0	30.4	31.4
Australia	35.3	33.8	31.2	31.8	31.7	31.0	33.8	33.7	34.1	34.2	32.9	33.1	35.4
Kazakhstan	35.1	34.4	32.7	30.8	30.3	29.8	29.2	29.1	28.2	27.0	27.8	27.6	25.1
Sweden	34.9	35.2	35.0	34.8	34.4	34.9	33.9	33.6	32.6	32.6	33.4	32.5	32.7
Philippines	34.6	34.5	33.9	38.6	39.5	38.7	40.2	40.0	39.2	38.1	38.6	38.9	37.1
Colombia	33.5	33.1	32.9	32.9	30.5	32.9	33.0	34.0	32.9	33.4	33.0	33.1	32.7
Italy	31.3	31.2	32.0	31.0	30.8	30.4	30.3	30.2	29.4	28.8	28.8	27.5	28.5
Poland	29.5	29.9	30.5	30.3	30.7	31.2	30.9	31.4	31.2	30.8	32.0	32.1	31.4
Chile	27.2	26.8	26.4	28.5	27.9	27.1	26.1	25.9	26.2	26.7	28.0	29.2	29.6
Israel	26.1	26.5	26.1	26.2	26.0	24.2	23.7	20.0	21.6	21.9	23.1	21.2	24.4
Spain	23.2	21.8	22.3	22.9	23.1	23.2	23.0	22.8	22.6	21.5	22.1	21.9	22.1
Denmark	16.0	16.1	15.3	14.4	13.8	14.1	14.5	12.6	11.5	11.6	13.3	13.0	13.5
South Africa	14.4	15.4	14.2	14.6	11.4	11.5	11.3	11.7	10.6	13.8	13.2	13.8	13.7
Vietnam	14.4	14.4	14.2	13.4	10.4	10.6	10.2	9.8	9.5	9.4	9.6	9.7	9.7
Peru	12.8	12.6	13.0	13.3	13.3	13.8	14.8	14.2	14.1	14.5	15.0	15.4	16.2
All Other	193.9	190.7	195.9	198.8	187.7	185.8	191.2	194.0	188.1	194.7	190.3	192.8	196.2
Grand Total	6013.2	5976.5	5961.1	5950.0	5890.6	5841.8	5792.6	5716.8	5655.1	5652.8	5595.8	5592.8	5595.0
5. 2./d 10021	5015.E	2270.3	2502.1	2220.0	2020.0	2042.0	2722.0	5,20.0	2022.1	2022.0	2222.0	2222.0	2222.0
Of which:													
For. Official	4108.2	4092.2	4067.5	4053.8	4069.3	4068.0	4054.6	4074.2	4052.3	4015.4	3974.5	3996.1	4012.2
Treasury Bills	341.0	361.2	364.4	383.8	388.5	394.0	398.4	384.2	378.6	370.6	373.2	363.0	362.7
T-Bonds & Notes	3767.2	3731.0	3703.1	3670.0	3680.9	3674.0	3656.2	3690.1	3673.7	3644.8	3601.3	3633.2	3649.5

US Foreign Debt (2008)



National Security Advisor Susan Rice



Confirmed: 7/18/13

- Advises President on nation's security
 - Created in 1947
 - Oversees CIA

<u>Bio</u>


- Former US
 Ambassador to the UN
- Former NSC staffer
- Former Asst. Sec. of State African Affairs

CIA Director John Brennan

- Directs intelligence and counterintelligence activities
 - How?
 - News worthy?

Bio

- Deputy National Security
 Advisor for Homeland Security
- Worked for the CIA for 25 years



Confirmed March 8, 2013

Chairman Joint Chiefs of Staff General Martin Dempsey



- Principal military adviser to President
- highest ranking military officer in US armed forces

<u>Bio</u>


- Army Chief of Staff
- Commander in Iraq

Vice President Joe Biden

VP has become more involved in foreign policy

Bio

- Senator (1973 2009)
 - Chairperson Senate
 Foreign Relations
 Committee (twice)



Senate



- Confirms nominations (majority vote)
- Ratify treaties (2/3 vote)
- Conducts investigations

Chairperson Senate Foreign Relations Committee



Robert Menendez

- House (1993 2006)
- Senate (2006 Present)

Looking Ahead

